GEORGE B CARPENTER ELEM SCHOOL

300 N HAMLIN AVE PARK RIDGE, IL 60068 2924 (847) 318-4370

Grades: K-5
District: PARK RIDGE CCSD 64

Principal: Mr.Brett Balduf
Superintendent: Dr.Laurie Heinz

FAST FACTS

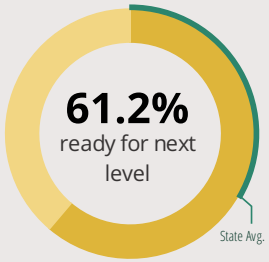

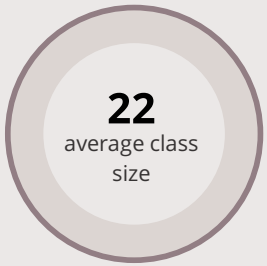

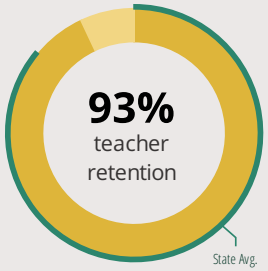

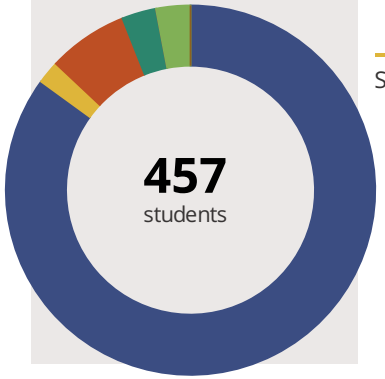

Academic Success

All Illinois students in grades 3-8 take the PARCC assessment each year. High school students take the PARCC in specific Math or English Language Arts (ELA) courses.

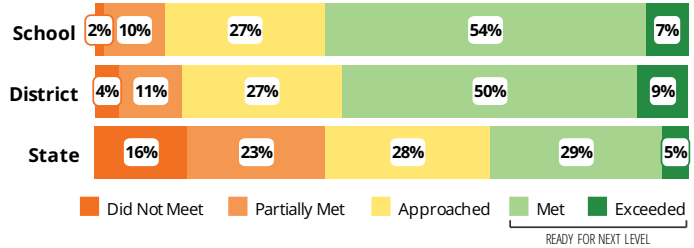

Success by Student Group

This display shows PARCC performance levels for each student group. No data is shown for groups with fewer than 10 students.

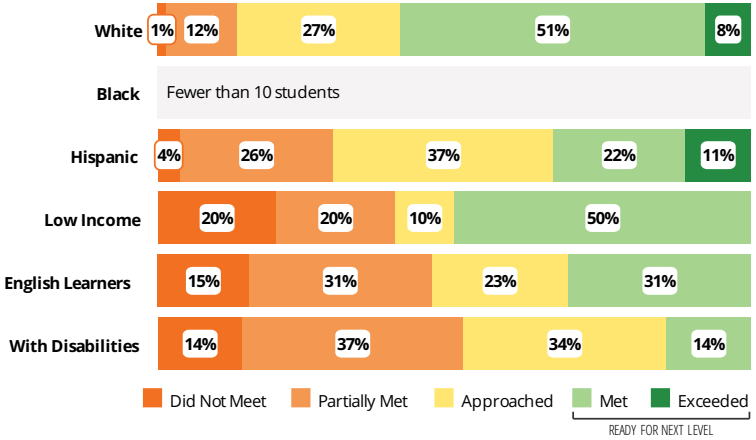

Student Characteristics

White	85%
Black	2%
Hispanic	7%
Asian	3%
American Indian	0%
Two or More Races	3%
Pacific Islander	0%
Low Income	4%
English Learners	7%
With Disabilities	13%
Homeless	0%

School Environment

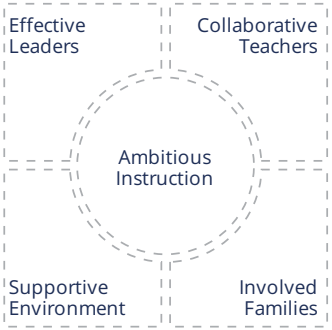

The **5Essentials Survey** allows students in grades 6-12 and all teachers to share their perspectives on essential conditions for learning. The anonymous survey consists of 5 components.

- Most implementation
- More implementation
- Average implementation
- Less implementation
- Least implementation
- Not Applicable/Low Response

Response Rates	
Students	-
Teachers	-

- **Effective Leaders**
  Do principals and teachers implement a shared vision for success?
- **Collaborative Teachers**
  Do teachers collaborate to promote professional growth?
- **Ambitious Instruction**
  Are the classes challenging and engaging?
- **Supportive Environment**
  Is the school safe, demanding, and supportive?
- **Involved Families**
  Does the entire staff build strong external relationships?

Student Attendance and Mobility

Attendance Rate
Rate at which students are present at school, not including excused or unexcused absences

Chronic Truancy Rate
Percentage of students who have been absent without valid reasons for 5% or more of regular school days

Student Mobility
Percentage of students who transfer in or out of the school during the school year, not including graduates

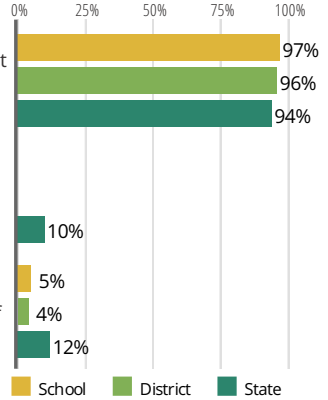

GEORGE B CARPENTER ELEM SCHOOL

School Highlights

Academic Courses
Band, Orchestra, Art, Music, Spanish Conversation and Culture, Gifted and Talented Programs, Summer School, English Language Learner Support, Civil Behavior, Literacy Support; 1:1 technology integration (3rd-5th)

Career Development Courses and Programs

Physical Education, Heath and Wellness
Girls on the Run, Health & Wellness Education, Health & Nutrition Week, Go Green Week, Neat to Use Your Feet Week, Screen-Free Week, Red Ribbon Week

Athletics

Other Programs and Activities
Before School Care, Family Nights, Tutoring Program, PTO, Senior Volunteers, Junior Great Books, V-Show, Chorus, Video Club, Chess Club, Math Club, Science Club, Student Patrol, Science Olympiad, Student Council, Field Day, Outdoor Ed., Track-a-Thon, Battle of the Books, Spelling Bee, 1:1 Technology Integration

School Personnel Resources
English as a Second Language Teacher, Librarian/Media Specialist, Paraprofessional, Reading Teacher, School Psychologist, School Psychology Intern, School Social Worker, Special Education Teacher, Speech Language Pathologist-non teaching, Technology Specialist

School Awards
2009 Golden Apple Teacher Award, 2012 Illinois Academic Excellence Award

Facilities

District Finance

Instructional Spending per Pupil includes only the activities directly dealing with the teaching of students or the interaction between teachers and students.

	2013	2014	2015
District	$9,807	$9,824	**$9,898**
State	$7,094	$7,419	**$7,712**

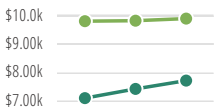

Operational Spending per Pupil includes all costs for overall operations in this school's district, including Instructional Spending, but excluding summer school, adult education, capital expenditures, and long-term debt payments.

	2013	2014	2015
District	$14,886	$15,152	**$15,613**
State	$12,045	$12,521	**$12,821**

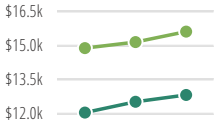

Educator Measures

This school has had **2 principal(s)** over the past 6 years. In the last three years, an average of **93% of teachers** return to this school each year.

FOR MORE INFORMATION

Visit IllinoisReportCard.com to see additional details about each item of information for this school. There you will find charts spanning multiple years, detailed explanations, resources, more of the school's programs and activities, and powerful tools that let you dig deeper into data.

Most of this data has been collected by ISBE from school districts through data systems. Some information, such as the School Highlights, is entered directly by principals and can be updated throughout the year.