EMERSON MIDDLE SCHOOL

8101 N CUMBERLAND AVE NILES, IL 60714 2736 (847) 318-4322

Grades: 6-8
District: PARK RIDGE CCSD 64

Principal: Dr.James Morrison
Superintendent: Dr.Laurie Heinz

FAST FACTS

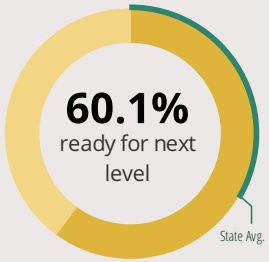

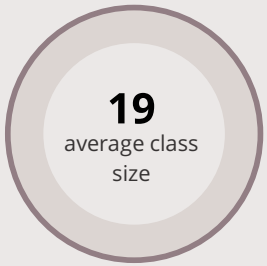

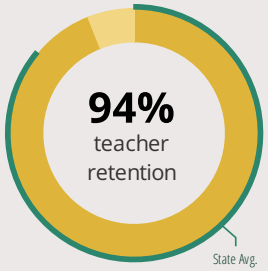

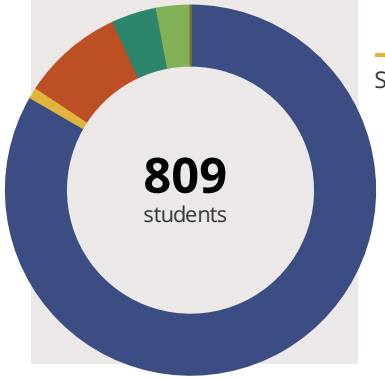

Academic Success

All Illinois students in grades 3-8 take the PARCC assessment each year. High school students take the PARCC in specific Math or English Language Arts (ELA) courses.

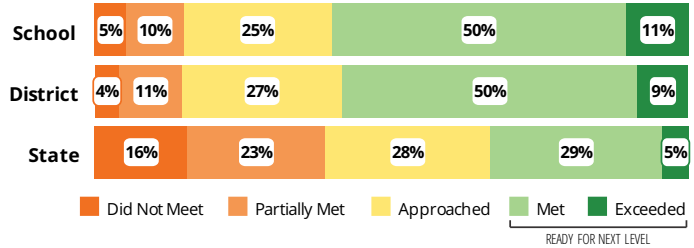

Success by Student Group

This display shows PARCC performance levels for each student group. No data is shown for groups with fewer than 10 students.

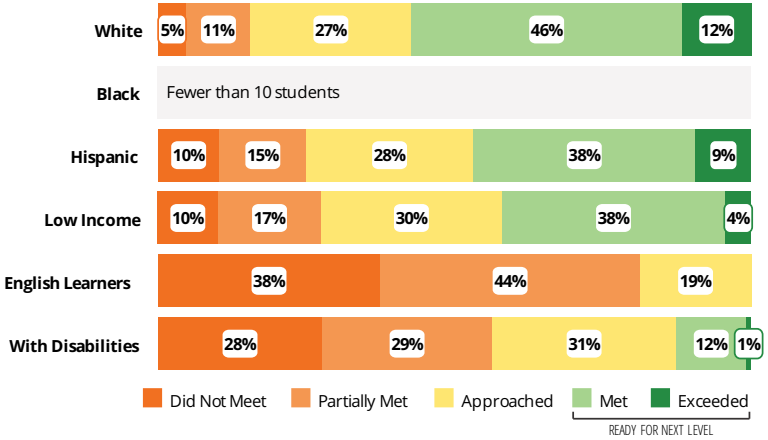

Student Characteristics

White	85%	Low Income	6%
Black	1%	English Learners	1%
Hispanic	9%	With Disabilities	12%
Asian	4%	Homeless	0%
American Indian	0%		
Two or More Races	3%		
Pacific Islander	0%		

School Environment

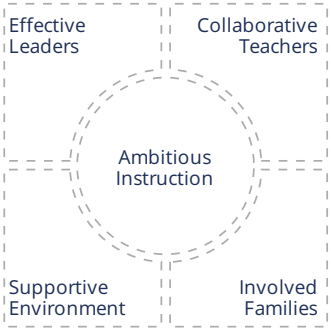

The **5Essentials Survey** allows students in grades 6-12 and all teachers to share their perspectives on essential conditions for learning. The anonymous survey consists of 5 components.

- Most implementation
- More implementation
- Average implementation
- Less implementation
- Least implementation
- Not Applicable/Low Response

Response Rates	
Students	-
Teachers	-

- **Effective Leaders**
  Do principals and teachers implement a shared vision for success?
- **Collaborative Teachers**
  Do teachers collaborate to promote professional growth?
- **Ambitious Instruction**
  Are the classes challenging and engaging?
- **Supportive Environment**
  Is the school safe, demanding, and supportive?
- **Involved Families**
  Does the entire staff build strong external relationships?

Student Attendance and Mobility

Attendance Rate
Rate at which students are present at school, not including excused or unexcused absences

Chronic Truancy Rate
Percentage of students who have been absent without valid reasons for 5% or more of regular school days

Student Mobility
Percentage of students who transfer in or out of the school during the school year, not including graduates

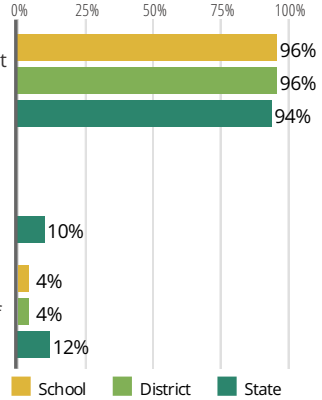

EMERSON MIDDLE SCHOOL

School Highlights

Academic Courses
FACS, Industrial Tech, Crafts/Printmaking, Physical Science, Debate, Literature, Marine Biology, Multimedia, Math Electives, Web Design, Economics, Public Speaking, WWW.LA, Band, Ceramics, Choir, Guitar, Music, Orchestra, Painting, Photography, French/Spanish I, 7/8th Grade Algebra, Gifted/Talented

Career Development Courses and Programs

Physical Education, Heath and Wellness
Fitness, Health Education Courses, Nutrition

Athletics
Boys Basketball, Boys Cross Country, Boys Volleyball, Boys Wrestling, Girls Basketball, Girls Cross Country, Girls Volleyball, Intramural Sports

Other Programs and Activities
Parent Associations, Tutoring Program, Art Club, Drama/Theatre, Music Club, Homework Club, Student Ambassadors, Student Council/Government, Yearbook Club, Student Generated Teen Leisure Clubs (TLCs), One to One Technology Integration

School Personnel Resources
Bilingual Education Teacher, Librarian/Media Specialist, Reading Teacher, School Guidance Counselor, School Psychologist, School Social Worker, Special Education Teacher, Speech Language Pathologist-non teaching

School Awards
Assistant Principal of the Year Award 2011, 2013-2018 Blue Ribbon Program Award for Physical Education, Illinois Horizon Schools: Schools to Watch 2009 and 2012

Facilities

District Finance

Instructional Spending per Pupil includes only the activities directly dealing with the teaching of students or the interaction between teachers and students.

	2013	2014	2015
District	$9,807	$9,824	**$9,898**
State	$7,094	$7,419	**$7,712**

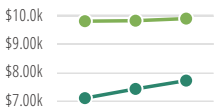

Operational Spending per Pupil includes all costs for overall operations in this school's district, including Instructional Spending, but excluding summer school, adult education, capital expenditures, and long-term debt payments.

	2013	2014	2015
District	$14,886	$15,152	**$15,613**
State	$12,045	$12,521	**$12,821**

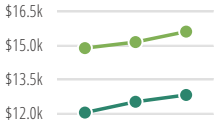

Educator Measures

This school has had **2 principal(s)** over the past 6 years. In the last three years, an average of **94% of teachers** return to this school each year.

FOR MORE INFORMATION

Visit IllinoisReportCard.com to see additional details about each item of information for this school. There you will find charts spanning multiple years, detailed explanations, resources, more of the school's programs and activities, and powerful tools that let you dig deeper into data.

Most of this data has been collected by ISBE from school districts through data systems. Some information, such as the School Highlights, is entered directly by principals and can be updated throughout the year.